
Bevelpane



PLATINUM COLLECTION

Future Products Ltd
Enterprise Way
Millennium Business Park, Mansfield, Notts.NG19 7JX
Tel: 01623 635171
Fax: 01623 635173
www.futureproductsltd.com

STYLED FOR YOUR HOME

BEVELPANE PANELS ARE DESIGNED TO ENHANCE THE APPEARANCE AND PERFORMANCE OF ANY PVCu OR ALUMINIUM DOUBLE GLAZING SYSTEM. FORMED BY USE OF A VACUUM PROCESS. BEVELPANE'S COMPREHENSIVE RANGE OF DOOR PANELS ARE EXTREMELY ATTRACTIVE AND OUTSTANDINGLY DURABLE.

BY COMBINING HIGH QUALITY 100% PVCU WITH PILKINGTON AND LEADING CONTINENTAL MANUFACTURERS' GLASS. WE HAVE BEEN ABLE TO CREATE A RANGE WHICH OFFERS EXCELLENT THERMAL INSULATION ALONGSIDE PLEASING AESTHETICS.

THE BEVELPANE UNIT COMPRISES OF TWO PVCU SKINS PRESSED AT THREE AND A HALF TONS PER SQUARE METRE TO A CORE OF E.H.D.N. POLYSTYRENE. USING ADHESIVES. WHICH COMPLIES WITH BS5750, AND IS RESISTANT BOTH TO HEAT AND MOISTURE. THE RESULT IS A CORE MATERIAL FREE OF CFC'S WITH A RIGID FIRE RETARDANT SKIN, WHICH IS PROOF AGAINST ROTTING WEATHERING OR WARPING, SO BEVELPANE UNITS RETAIN THEIR COLOUR STABILITY REGARDLESS OF EXPOSURE TO SUNLIGHT.

BEVELPANE PANELS HAVE A COMPREHENSIVE RANGE OF DOOR STYLES IN A CHOICE OF VARIOUS SHADES OF WHITE AND WOODGRAIN, WHICH OFFERS EXCELLENT MATCHING TO ANY CHOSEN DOUBLE GLAZING SYSTEM. ALL PANELS PRODUCED BY BEVELPANE ARE PROTECTED BY A 10 YEAR GUARANTEE BACKED BY ONE OF THE WORLD'S LARGEST PVCU EXTRUDING COMPANIES.

BEVELPANE OFFER A COMPLETE DESIGN SERVICE, AND WILL CREATE BESPOKE DOORS TO SUIT ANY REQUIREMENT. OUR SKILLED CRAFTSMEN CAN PRODUCE ATTRACTIVE SIDE PANELS AND TOP LIGHTS BOTH OF WHICH MAY INCORPORATE STAINED GLASS EFFECTS TO ANY DESIGN SPECIFIED BY THE HOME OWNER.

ELEGANT, EFFECTIVE AND MAINTENANCE FREE, BEVELPANE CREATIONS ARE THE ULTIMATE IN PVCU DOOR PANELS.

CAREFUL MONITORING OF ALL ASPECTS OF QUALITY CONTROL THROUGH EACH STAGE OF PRODUCTION, FROM INCOMING MATERIAL TO FINAL INSPECTION, ENSURES YOU RECEIVE A DOOR PANEL OF THE HIGHEST QUALITY.

GLASS DESIGNS



BLACK FUSION

SANDBLAST

EBONY

RESIN OUTLINE





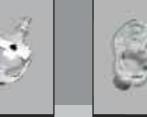




ACCESSORIES AND BACKING GLASS



WHITE URN



WHITE URN SPYHOLE



WHITE LIONS HEAD



BLACK URN



BLACK URN SPYHOLE



BLACK LIONS HEAD



CHROME URN



SPYHOLE

BLACK LETTERBOX



LIONS HEAD



GOLD URN



SPYHOLE



GOLD LETTERBOX



COLOURS



WHITE LETTERBOX



TAFFETATM 3

MAYFLOWERTM 4



AUTUMN™ 3

ARCTICTM 4

CHANTILLYTM 2



MINSTERTM 2

CONTORATM 4

STIPPOLYTETM 4



CHROME LETTERBOX

FLEMISHTM 2




DIGITALTM 3



OAKTM 4









FIVE LEVELS OF PRIVACY ARE AVAILABLE GRADED FROM 1-5

RESIN BEVELS ARE SUPPLIED WITH OWN BACKING GLASS, NO OTHER OPTION AVAILABLE Due to the manufacturing process of **Warwickim** no two pieces are the same

HALF & CONSERVATORY PANELS

THE COLLECTION



THE CLEAR RESIN BEVEL RANGE
















SIDE PANELS




















THE CLEAR RESIN BEVEL RANGE











ROOSEVELT ONE SENTIMENT CLEAR







THE CLEAR RESIN BEVEL RANGE





NB: NO BACKING GLASS REQUIRED







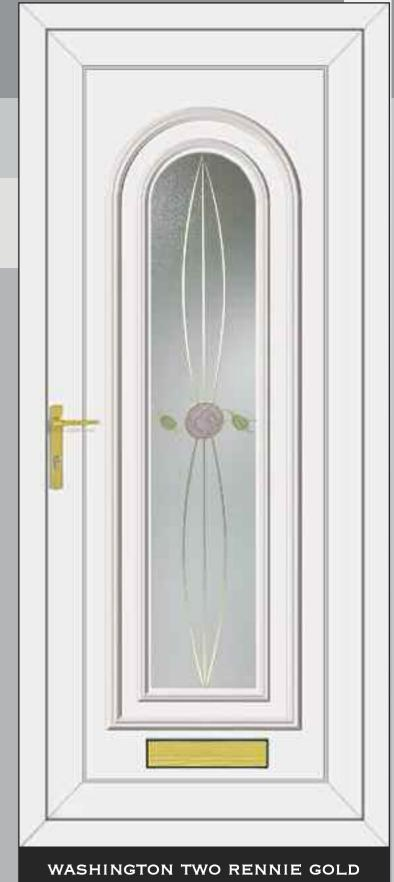








THE DEFINITIVE RANGE





CARTER ONE HOUSE NUMBER

REAGAN ONE PINK GLOBE







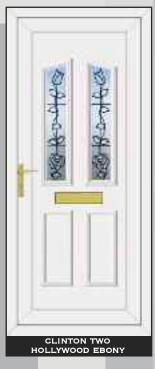
RESIN BEVELS WITH EBONY OUTLINE















WASHINGTON ONE LEGEND EBONY



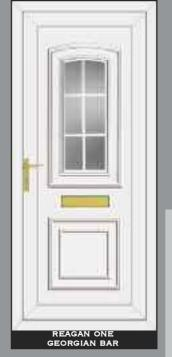


RESIN BEVELS WITH SILVER OUTLINE











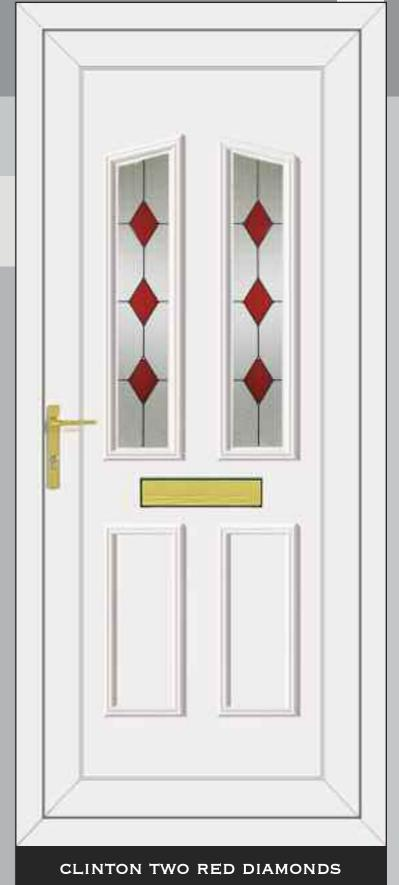


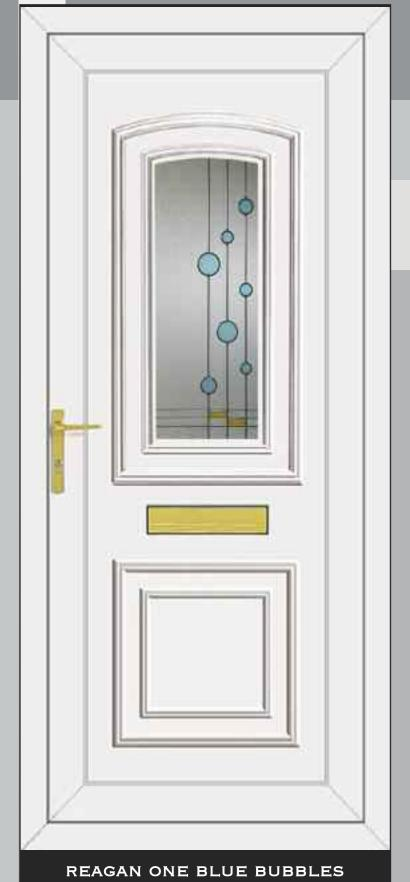






THE DEFINITIVE RANGE













RESIN BEVELS WITH GOLD OUTLINE













ROOSEVELT ONE SENTIMENT GOLD

THE SANDBLASTED RANGE













THE DEFINITIVE RANGE









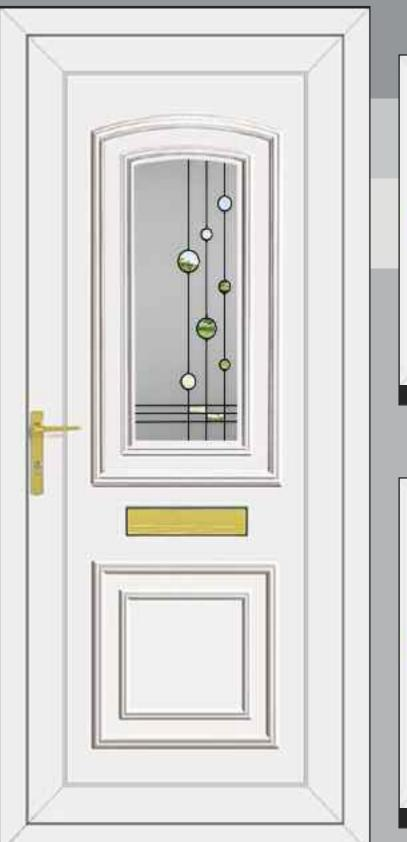












THIS ILLUSTRATION SHOWS A VIEW THROUGH CLEAR GLASS



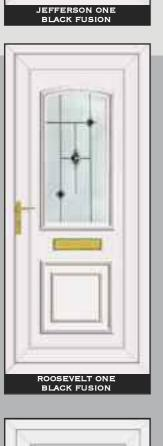


REAGAN ONE RICHLAND

CLINTON TWO BLACK FUSION

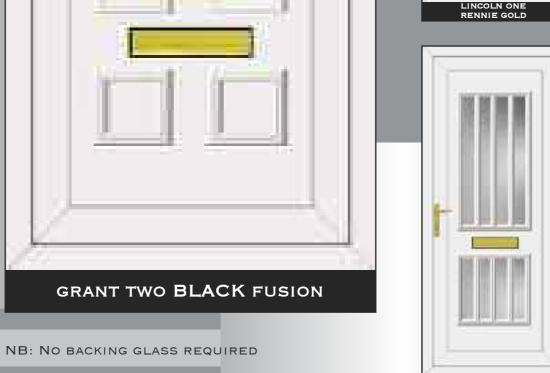
THE FUSION TILE RANGE







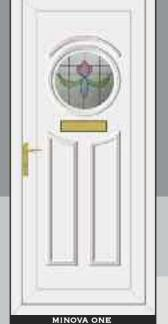













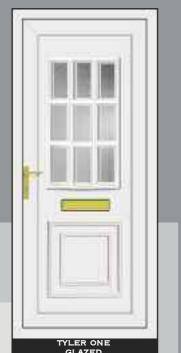




THE DEFINITIVE RANGE





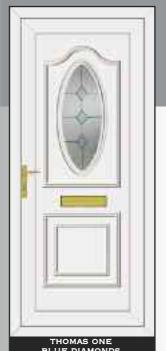










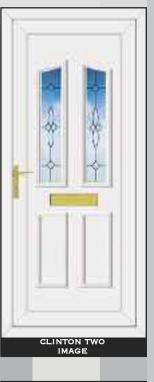


THE OUT LINE RANGE












GRANT TWO

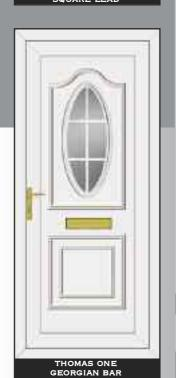




THE OUT LINE RANGE







THE DEFINITIVE RANGE







THE R400


IS SPECIALLY MADE WITH 400MM WIDE MOULD FOR THOSE NARROW DOORS








THE BEVELLED RANGE
















SANDBLASTED GLASS WITH CLEAR BEVEL TILE

SANDBLASTED GLASS WITH CLEAR BEVEL TILE



CARTER ONE DELIGHT





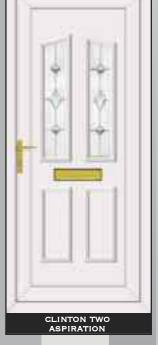












16 15 NB: NO BACKING GLASS REQUIRED NB: NO BACKING GLASS REQUIRED